## Inspiration Station Base Stabilizer Amendment



## Assembly Guide 23210-IS3\_Amendment\_2022\_A

Check out our other products online at **www.copernicused.com** 

For assistance, please contact us:

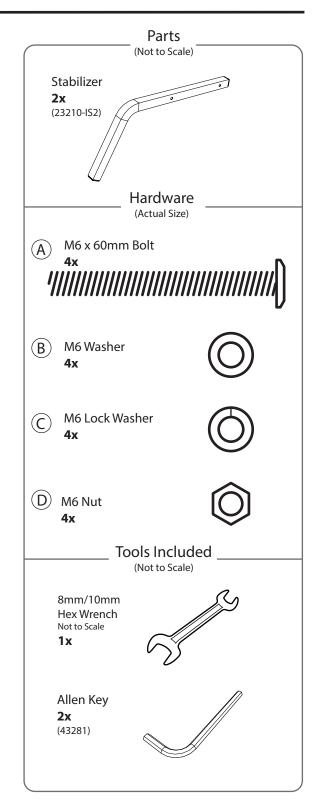
1-800-267-8494

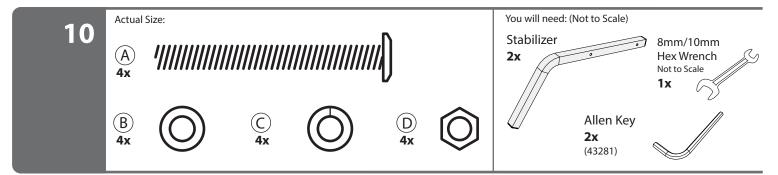
Email info@copernicused.com

Have your packing slip ready for reference

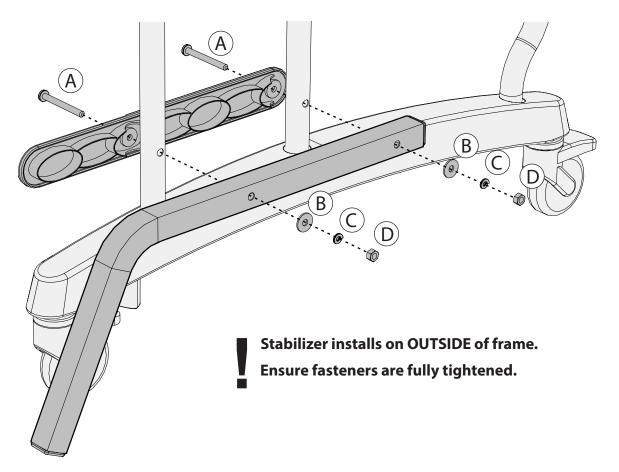


When building your Inspiration Station easel, when you reach step 10 please follow this amendment instead. Continue with steps 11 and on using the regular assembly guide.





## Attach Stabilizers and Plastic Rails Repeat on left side





## **Check Stabilizers Regularly**

Keep the wrench provided with the parts and ensure their tightness.

Check stabilizer fasteners 3 months after the initial installation and then every year afterwards. Check for any damage to the plastic bases yearly and if anything is discovered, please contact customer service immediately at 1-800-267-8494.